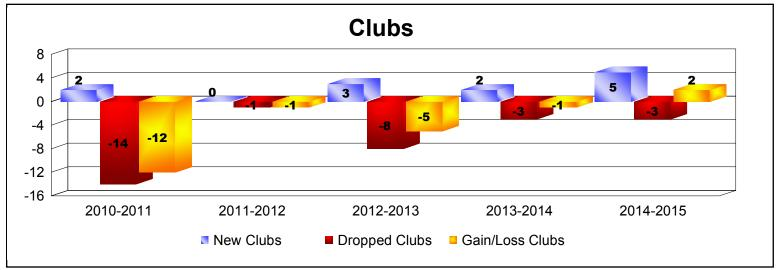
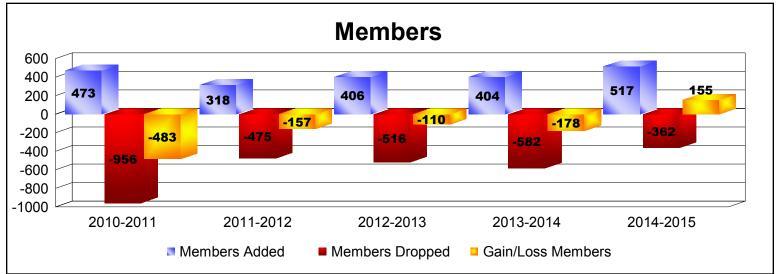
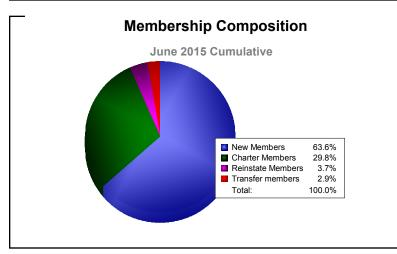
District 354 A

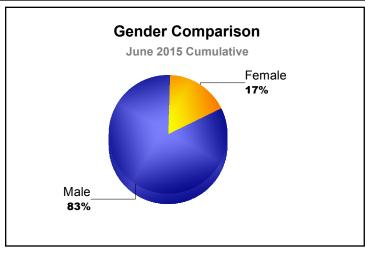
As of June 2015 Cumulative

Year	New Clubs	Dropped Clubs	Gain/ Loss Clubs	New Members	Charter Members	Reinstate Members	Transfer Members	Total Member Added	Total Members Dropped	Gain/ Loss Members
2010-2011	2	-14	-12	365	50	52	6	473	-956	-483
2011-2012	0	-1	-1	302	0	4	12	318	-475	-157
2012-2013	3	-8	-5	331	68	7	0	406	-516	-110
2013-2014	2	-3	-1	277	116	7	4	404	-582	-178
2014-2015	5	-3	2	329	154	19	15	517	-362	155
Average	2	-6	-3	321	78	18	7	424	-578	-155









MBR0065 Page 1 of 1 7/23/2015 9:10:11AM